#### **Specification**

#### **LA101 Audio Oscillator**

5Hz to 38kHz, 3 steps (coarse) and 32 steps (fine) per Frequency range

Correct to 0.02% (200 ppm). Frequency accuracy

Frequency stability ±30ppm

Frequency resolution 32 spot frequencies synthesised over one octave.

repeating, multiplied by 2,4,8 etc.

Level accuracy ±0.03dB +26 to -60dBu, ±0.2 -60 to -80dBu. Lasertrimmed resistors and software error corrections

±2% or ±2 W (whichever is the greater). Impedance accuracy Amplitude range -100 to +26dBu in 1dB or 0.01dB steps

Amplitude flatness ±0.05dB. 5Hz - 31.5kHz.

Sine, square, triangular, sawtooth (positive and Waveforms negative going), DC+ and DC-. A double tone with 70Hz separation is also available at 1kHz.

Programmable frequency, level and duration (27 Tone bursts minutes max. 100µs resolution). A series of tones or tone bursts can be easily programmed, and can be

made to repeat. Start on zero crossing. <-86dB (0.005%) 1kHz; <-86dB 400Hz. <-80dB Distortion (THD+N) (0.01%) 100Hz; <-76dB (0.016%) 6.3kHz; (all rms, 2f -

22kHz bandwidth). Combined LA101/102 measurement

L/R/L+R or Mute. Muted channel is automatically Output selection terminated with selected impedance.

 $10\Omega$  at rear XLRs. 75 W or 600 W selectable on front Output impedance

jack sockets. Balanced and floating, separate resistors. Other output impedances available to

600Ω at +20dBu one channel, or +18dB both Minimum load

channels loaded

RIAA; CCIR 468; O41; 50µs de-emphasis; plus 5 user Weighting curves

programmable weighting curves.

Over 60 predefined test sequences and 10 user Sequences programmable sequences.

Segments 47 selectable test segments for user assembly.

FSK Frequency Shift Keyed data transmitted over signal

5 frequency and 5 level presets (user programmable) Any level can be set as a 0dB reference. Relative levels

Z-correction Automatic level corrections for 600Ω loading

Baud rate

**Battery life** 

Power requirement

#### Common to both units

Standards All measurements meet quoted standards regarding weighting curves, accuracy, and meter ballistics. Remote control

The RS232 compatible serial interface provides complete control of measurements and access to results using a comprehensive set of ASCII

commands. 9 pin D-type sockets. Inputs: Opto-isolated, +2V threshold. Outputs ±5V Serial interface

Compatible with most RS232 and RS423 equipment.

8 data bits, 1 start bit, 1 stop bit, no parity. 75, 110, 150, 300 (default), 1200, 2400, 4800 and 9600 (19200 baud also available on LA102 output

only). Split baud rates supported. 216mm(W)  $\times$  88mm(H)  $\times$  258mm(D). Weight: 3kg

(LA101 or LA102). Display 71mm × 27mm. Mains 220-250V, 50-60Hz, 9VA, (110V option). Automatic mains recharge in 16 hours. 4 hours use

10-40°C operating, 10-30°C for full distortion Temperature range

specification Connectors PO 1/4" Jack (B gauge, small tip) & XLR-3 at rear.

1 year. Fast repair/software recalibration service Technical support

Lifetime technical support from Lindos via telephone (usually 24 hours), fax, mail or e-mail Complies with the EMC directive (EN50081 & EMC compliance

EN50082) when used with connecting leads as prescribed in the LA100 handbook.

Traceability Calibration either traceable to British National Standards or derived by approved ratio techniques.

Calibration Interval 2 years recommended. Support Software

Lin4WinXP running under Windows 95/98/2000/XP is supplied with each LA100. Connecting leads to a 9w D type serial port are included 25w leads and additional licences available on request.

#### **Analyser**

 $10\Omega$  and  $600\Omega$  selectable. Differential inputs, with L/R

100V rms, diode limited Overload protection

-95 to +28dBu in 10dB ranges (autoranging/manual). Level measurement Default RMS 2Hz-100kHz -3dB, 20Hz-40kHz -0.2dB, 2-5 RMS 22Hz-22kHz, VU 22Hz-22kHz, RMS A Wtd,

PPM. VU A Wtd.

400Hz with12dB/octave selectable High pass filter Selectable with 22Hz 12dB/octave, 22kHz Audio band filter

Numeric: 0.01dB steps. Bar graph: 0.2dB/pixel Level resolution (default) 0.04dB/pixel (zoomed)

+0.05dB +28 to -60dBu +0.2dB -60 to -80dBu Level accuracy Reciprocal counting 20Hz-20kHz, 4-5 digit readout Phase ±180°, 20Hz to 20kHz with ±2° accuracy (up to 40kHz

with reduced resolution). -105 to +8dBu in 10dB ranges. Noise measurement

CCIR468-4 weighted quasi-peak. Default **Options 2.3.6.7** 

CCIR468-4 unweighted, RMS 22-22k, CCIR/ARM, CCIR RMS

-97dBu CCIR468 wtd, -107dBu RMS 22kHz Weighted slow (IEC98) (on noise option 5). Rumble measurement

Unweighted slow (IEC98) (on noise option 4). -117 to +8dBu narrow band measurement automatic Crosstalk

> freq. selection. Measured with a two stage 12dB/oct bandpass filter. -1dB at 20% frequency error, -10dB at

Options1-6 100Hz, 315Hz, 1kHz, 6.3kHz, 10kHz, 40Hz. 400Hz instead of 315Hz available to order.

80Hz-400Hz, 1.8kHz-21kHz and 12-21kHz bandpass Options 7-9

Residual Noise -117dBu at 1kHz, -111dBu at 6.3kHz typical. Distortion

THD+Noise, relative, with automatic fundamental measurement and filter frequency selection. Measured with a combined multi-stage notch and high-pass filter. Frequency tolerance is ±1% for 70dB rejection. No nulling required and the broad notch

rejects flutter sidebands effectively. (-60dB @ +2%) 100Hz, 315Hz (3rd harmonic), 1kHz, 6.3kHz, 10kHz,

Input Level Range

Options 1-6

Response

Printout

-60dBu to +28dBu, noise limits readings below 0dBu. Residual reading Combined specification as for LA101 above. -0.5dB at 2nd harmonic, 22kHz 36dB/octave band-

-80dB to -20dB (0.01% to 10%). Wow & flutter Weighted quasi-peak to IEC386 DIN45507 Default Options 2,6,7 Unweighted quasi-peak, weighted RMS, Unweighted

40Hz notch, 400Hz HP, Wtd CCIR & Unwtd rms

Quantising distortion Difference frequency dist. 70Hz bandpass filter for 2nd order difference frequency distortion measurement on double tone

with 70Hz separation (1kHz-20kHz). FIM (Frequency Intermod.) To DIN45411 (3KHz/300Hz) to -60dB, 0.1% Responds automatically to all LA101 sequences. Sequences

FSK speed tolerance ±4% speed error allowed. Monitor loudspeaker With volume setting and listen switch.

BNC 1V RMS output mid-scale and 0/+5V BNC sync. Scope/headphones output Elliptic design with 60dB rejection at 44kHz. This 22Hz-22kHz filter

permits valid distortion measurement on digital equipment despite sampling residue.

Sweeps produce a graph on the display with cursor Sequence results readout, automatic scrolling and scaling facilities.

Sequences produce a graph plus several pages of data with quick access

Sequence results can be printed directly on an Epson ESC/P, IBM or HP Deskjet compatible printer fitted with parallel or serial interface. Printout includes high

resolution frequency response graphs. 5 sequence memories allow later printout or analysis 5 user programmable tolerances in addition to 10 pre-Tolerance testing

programmed tolerances (Selftest, IBA, EPS81, EPS84, EPS98, Studer A812 etc)

Test tape mode LA102 can automatically measure frequency response, W&F and speed from a test tape, ignoring

voice announcements and plotting an interpolated graph between the spot frequencies it finds. External frequency sweeps can also be used.

**Lindos Electronics IP12 1PP** Saddlemakers Lane Melton Woodbridge Suffolk



Tel: +44 (0)1394 380307 Fax: +44 (0)1394 385156 Web: www.lindos.co.uk

Email: info@lindos.co.uk





# Lindos LA100 Audio Analyser

from the experts in audio

# **Features:**

- Measures Level, Frequency, Phase, Noise, Crosstalk, Distortion, Rumble, W&F
- Used by broadcasters world-wide
- Low distortion synthesised oscillator
- Fully floating 10,75 & 600Ω outputs
- Lindos standard test sequences for fast automatic testing
- Frequency response display
- Pass/fail tolerance limits
- Built in mains/rechargeable lithium-ion battery operation
- Prints directly to Epson and HP compatible printers
- Serial computer interface for remote control
- Lin4WinXP Windows support software included
- Back-lit LCD with high contrast and wide viewing angle
- Fast auto-ranging with manual override





#### Introduction

The LA100 Audio Analyser is a complete audio test system in daily use worldwide by broadcasters, manufacturers, researchers, telecommunications and studio engineers.

The LA100 comprises the LA101 Audio Oscillator and the LA102 Audio Measuring Set. These can be supplied as two separate units, or mounted together in a single 19" rack mount case (referred to as the LA100R). The units have rechargeable lithium-ion batteries which trickle charge when mains power is connected, making them as portable as a multi-meter - ideal for both field and bench applications.

The LA100 can be used for manual or automatic testing, with the results displayed in numerical and graphical form on the back-lit LCD, or printed via the RS232 compatible interface. Lindos can supply a compact serial to parallel interface for parallel-only printers. The software support package supplied (Lin4WinXP) provides the ultimate in computer controlled audio analysis, and there is a rich built-in instruction set for writing customised control software.

#### **LA101 Digital Waveform Generation**

Digital waveform synthesis guarantees quartz-accurate frequencies and stable levels -corrected to a few hundredths of a dB by calibration correction factors embedded in the mains EPROM. This design offers fast level changing, frequency sweeps and glitch-free tone bursts.

The up-down buttons control the frequency from 5Hz to 38kHz in third-octave steps and the level from -100dBu to +26dBu in precise 1dB steps. The ★ keys gives fine control, with 32 steps per octave and 100 steps per dB. User programmable presets give instant access to five commonly-used frequencies and levels

## Flexible Measurement Options

The LA102 is a precision millivoltmeter with an array of filters and rectifiers which, under microprocessor control, provide most world standards in audio measurement. For ease of use there are five basic measurement functions (level, noise, crosstalk, distortion, W&F), and each offers a range of options. For example, tapping the **NOISE** key quickly give a reading using the ITU-R 468 weighting filter and rectifier, but pressing the **OPTION** key produces a menu listing various other noise measurement options (ITU-R 468 unweighted, A-weighting, ARM-2K, rumble etc). The displayed bar-graph exhibits the correct dynamic characteristics for each standard, so the level options include a true RMS. VU and PPM rectifier characteristics with a choice of bandwidths (2Hz-100kHz, 22Hz-22kHz or 400Hz-22kHz). Range changing is automatic with manual override and the bar graph can be zoomed (5:1) when dealing with small signal variations. There are also facilities for setting relative levels and peak hold, and for changing the displayed units (dBu, dBV, W or V). When the **LEVEL** function is selected, the frequency and phase

difference (between channels) is also

displayed. Left and right input levels can be displayed on a dual bar graph together with a mean phase jitter display.

Distortion is measured at six spot frequencies using a novel band-stop plus high pass filter. No nulling or tuning is required. Simply apply the signal - press DIST - read the results - in under a second. The design guarantees immunity from errors caused by frequency drift or wow and flutter.

Crosstalk is measured at the same six frequencies (other options available), with selective filtering to reduce the contribution from out-of-band noise. Various other measurements include, quantising distortion, difference frequency intermodulation distortion, wow & flutter and rumble.

Other features include balanced inputs via PO jacks (front) or XLRs (rear) with switchable  $600\Omega$  loading, channel selection and a speaker and scope output that lets you monitor the measurement after the filtering and gain stages.

## **Automatic Sequence Testing**

Lindos sequence testing has become the de-facto standard for telecomminications, broadcasting and production testing around the world. Its simplicity and speed allows a system to be evaluated using measurements which conform to world standards with no chance of error.

Sequence testing can be used to fully



Oscillator display (default)

TOLERANCE EDITOR
15 STUDER RB12 15IPS
USE <> TO CHOOSE THEN
PRESS PAGE TO EDIT

Tolerance editor




Sequence results editor



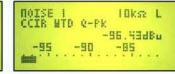
Distortion measurement display

```
-25" 0" +25" L
1001Hz 0 ± 8"
-5 0 +5 L
```

Twin level and phase mode




Oscillator display



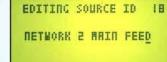
Noise measurement display



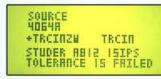
Configuration editor



Frequency response graph



Sequence ident editor



Tolerance pass/fail title screen



Oscillator display (mute)

evaluate any audio circuit automatically in about a minute. Microphone circuits or P.A. systems; intercoms or intercontinental satellite links - Lindos sequence testing can cope. The test sequence is built from test segments and each test segment consists of the audio test signal preceded by an FSK (frequency shift keyed) header. The header acts as a synchronising trigger for the LA102, as well as identifying the seament code: the LA102 responds automatically and makes and stores the necessary measurements. Since the FSK is sent over the audio path, no other communication is necessary between the LA101 and the LA102. The test sequence may be received automatically at a remote site, or at a different time if the sequence is recorded and played back later.

Over 60 test sequences are built in and additionally, up to 10 user defined sequences can be held in non-volatile memory. These are editable either from the LA101 front panel, or on a PC running Lin4WinXP.

The test results can be displayed on the LCD (including frequency response graphs), printed direct to a printer or downloaded to a computer running Lin4WinXP. User headings can be added and pass/fail tolerances edited and applied - all from the front panel or via Lin4WinXP.

# Pass/Fail Tolerance Testing

For routine production line testing, quality control, or acceptance testing, the automatic test sequences allow fast and simple measurements. To make routine testing even easier, the LA102 can compare test results against tolerance limits and give an immediate 'PASS' or 'FAIL' display. Measurements which fail the tolerance test are highlighted with an asterisk (\*) on both the display and the printout.

## Computer Control

Lin4WinXP is a software package providing PC support software for the LA100, MiniSonic and DigiSonic audio test systems. Running under Windows™ 95/98/2000/XP it offers

powerful results management tools, sequence and tolerance editors and easy software and hardware configuration.

#### **Control Panel**

The Lin4WinXP 'Control Panel' allows control of the LA100 in manual mode from the PC keyboard. Changing the LA101's output level or frequency and setting up measurement options on the LA102 are only a mouse click away. The content of the LA100 LCDs is echoed on the PC's display.

## **Sequence and Tolerance Editors**

Although the editors built into the LA100 are very powerful, they rely on the front panel keypad for all input. While experienced users have no problem with this, new and occasional users may prefer to use a computer keyboard and mouse.

### Results Management

Lin4WinXP offers the ultimate flexibility in results management. Once downloaded from the LA102, results can be displayed. saved to disk, printed, exported to other applications and even uploaded to our online test results database (http://www.lindos.co.uk/tests). In addition, frequency response graphs can be analysed on screen in the 'Graph Viewer' by double clicking. A live cursor continually updates numeric information about each trace. Multiple graphs can be overlaid and sum and difference plots can be created using the graph comparison tool. Graphs can be exported in vector or bitmap format for inserting into in-house reports and an export CSV (comma separated values) function is also provided.

The default printout has the popular Lindos format, but graphs can be customised and user comments added as required.

## **Future Proof**

Lin4WinXP was developed in house, ensuring that as the LA100 evolves, Lin4WinXP will be developed to keep pace.

